The original publication is available on <a href="https://www.agriculturejournals.cz/web/jfs/">https://www.agriculturejournals.cz/web/jfs/</a>

Copyright holder: Czech Academy of Agricultural Sciences

**Copyright.** All content is made freely available for non--commercial purposes, users are allowed to copy and redistribute the material, transform and build upon the material as long as they cite the source.

**Citation:** Martiník A., Adamec Z., Houška J. (2017): Production and soil restoration effect of pioneer tree species in a region of allochthonous Norway spruce dieback. J. For. Sci., 63: 34-44.

DOI: https://doi.org/10.17221/98/2016-JFS

# Production and soil restoration effect of pioneer tree species in a region of allochthonous Norway spruce dieback

Antonín MARTINÍK<sup>1</sup>\*, Zdeněk ADAMEC<sup>2</sup>, Jakub HOUŠKA<sup>3</sup>

<sup>1</sup>Department of Silviculture, Faculty of Forestry and Wood Technology, Mendel University in Brno, Brno, Czech Republic

<sup>2</sup>Department of Forest Management and Applied Geoinformatics, Faculty of Forestry and Wood Technology, Mendel University in Brno, Brno, Czech Republic

<sup>3</sup>Department of Geology and Pedology, Faculty of Forestry and Wood Technology, Mendel University in Brno, Brno, Czech Republic

\*Corresponding author: martinik@mendelu.cz

# Abstract

Martiník A., Adamec Z., Houška J. (2017): Production and soil restoration effect of pioneer tree species in a region of allochthonous Norway spruce dieback. J. For. Sci., 63: 34–44.

The paper analyses the growth, structure, production and soil chemistry of different tree species stands 20 years after allochthonous spruce dieback. The experiment was carried out at lower altitudes (300 m a.s.l.) at rich sites of the Central Europe region. Norway spruce (*Picea abies* Linnaeus) and beech (*Fagus sylvatica* Linnaeus) stands established by artificial regeneration were compared with silver birch (*Betula pendula* Roth), aspen (*Populus tremula* Linnaeus) and birch-aspen stands, which were regenerated naturally. Spruce stands showed a decrease of site index (site index 3), compared with the previous generation (site index 2). This leads to an expected lower production at the age of 100 years, compared to mature beech stands, which showed a site index of 1. The highest production (tree overbark volume) was found out in the aspen stand – 294 m<sup>3</sup>·ha<sup>-1</sup>. The production (tree overbark volume) of other monoculture stands was comparable and reached 201-222 m<sup>3</sup>·ha<sup>-1</sup>. Most of the soil chemical characteristics under the compared stands (Ca and Mg content, Al content and active and potential soil reaction) were significantly better under aspen and decreased in the following trend: birch – beech – spruce.

Keywords: forest transformation; regeneration methods; birch; aspen; wood production; soil chemistry

Pioneer tree species which are creating the preparatory stands (i.e. the initial stage of stand development) are an important part of forest dynamics after disturbances (OLIVER, LARSON 1990; BRZEZIECKI, KIENAST 1994). The role of these species in forest management of Central and Western Europe was influenced by the traditional "German forest school" (FANTA 1997; SANDS 2005). Pioneer species were systematically eliminated in forest stands because they were considered competitors of spruce and pine trees till the end of the 20<sup>th</sup> century (KENK, GUEHNE 2001; SPIECKER et al. 2004). It was only after great disasters that the interest in these species increased (POMMERING, MURPHY 2004; SCHELHAAS 2008; TESAŘ et al. 2011). Tree species like birch (*Betula pendula* Roth, *Betula pubescens* Ehrhart) or rowan (*Sorbus aucuparia* Linnaeus) are recommended for their non-produc-

Supported by the EEA Grants (Iceland, Liechtenstein and Norway), Project No. EHP-CZ02-OV-1-019-2014, and by the Mendel University in Brno, Project No. LDF\_VT\_2015004.

tion function in the region of Central Europe (Podrázský 1995; Fanta 1997; Kula 2011).

The dieback of allochthonous Norway spruce (*Picea abies* Linnaeus) stands has continued in many regions of lower altitudes of Central and Western Europe until today (SCHMIDT-VOGT 1989; SCHULZE 1989; HOLUŠA 2004; SPIECKER et al. 2004). Many reasons for this dieback have been discussed, such as drought, nutrient availability, fungi, bark beetle and also emissions (CAPE et al. 1990; OSZLANYI 1997; GRABAŘOVÁ, MARTINKOVÁ 2001; JANKOVSKÝ 2003; HLÁSNY, SITKOVÁ 2010). One of the most affected regions in the Czech Republic is the Sudetes Mountains and North Moravia (HOLUŠA, LIŠKA 2002; MAIN-KNORN et al. 2009; ŠRÁMEK et al. 2015).

There is an interest in the economic and ecologic qualification of regeneration methods and selection of the species composition after the dieback of these allochthonous spruce stands (KULLA, ŠE-BEŇ 2012). Succession and pioneer species provided many possibilities to establish a new forest (FISCHER et al. 2002; JONÁŠOVÁ, PRACH 2004; HUTH, WAGNER 2006; BOSE et al. 2014). In addition, pioneer species enhance species richness, increase forest resistance and provide a suitable environment for the preservation of sites (FANTA 1997; ČERMÁK, HOLUŠA 2011).

In the boreal region of Europe the pioneer species are also interesting for the forest economics (VAL-KONEN, VALSTA 2001; REPOLA 2008; HYNYNEN et al. 2010), while in the region of Central and Western Europe, their production and economic evaluation is taken into account only scarcely (JIRGLE, TICHÝ 1981; SLODIČÁK et al. 2008; STARK et al. 2015). However, the use of pioneer tree species as nurse crops, short rotation coppice for biomass production (VANDE WALLE et al. 2007; STARK et al. 2013) and the selection of trees providing a high quality of timber are discussed (BURIÁNEK 1993; KULA 2011).

One of the most important aspects of forest yield sustainability is preservation of soil fertility and favourable site conditions (ASSMANN 1970; ŠÁLY 1978; POLENO, VACEK 2006). Species composition should influence soil acidification and nutrient availability (ALBAN 1982; AUGUSTO et al. 1998; PO-DRÁZSKÝ, REMEŠ 2010). For example, spruce cultivation at the lower altitudes of beech zones increases acidification (KULHAVÝ, KLIMO 1997; TESAŘ et al. 2004), while the presence of broadleaf species should reduce acidification and increase nutrient availability in sites of allochthonous spruce stands (LESNÁ, KULHAVÝ 2003). Objectives of this study were the following: (*i*) to compare the growth, structure, and production of stands, differing in the species composition, established and regenerated after the spruce stand dieback 20 years ago, (*ii*) to compare the soil chemical properties of the same forest stands, (*iii*) to define an optimal time scale of pioneer successions as the first step towards natural forest regeneration under the evaluated conditions.

# MATERIAL AND METHODS

**Site description**. The experimental area located in North Moravia, the northeastern part of the Czech Republic (GPS 9°51'N, 18°5'E; 300 to 350 m a.s.l.), belongs to the lower part of the Sudetes Mts. The 25-year (1990–2015) average temperature was 9.3°C and the annual precipitation was 713 mm. The potential vegetation there is lime-rich oak-hornbeam woodland (NEUHÄU-SLOVÁ et al. 1998). Norway spruce was a dominant commercial species in this region throughout the 20<sup>th</sup> century. The second- or third-generation allochthonous spruce stands showed massive dieback at the end of the last century (HOLUŠA 2004; MAIN-KNORN et al. 2009).

The experiment was carried out in a stand established in a 50–70-year-old 4 ha prevailing spruce monoculture which declined after 1994 and was regenerated at the same time.

**Experimental design**. Five forest stands, differing in tree species composition, were the subject of our research:

- (*i*) spruce monoculture established by planting with 1.3 × 1.4 m spacing;
- (*ii*) beech monoculture established by planting with  $1.0 \times 1.0$  m spacing;
- (*iii*)birch dominated stands that originated from succession;
- (*iv*) aspen dominated stands that originated from succession;
- (v) mixed stands composed of birch and aspen established by succession.

The area of each forest stand was approximately 0.20 ha and was of rectangular shape. The average age of all stands throughout the measurement period performed in 2014 was 20 years.

**Growth, structure and production**. In order to find the stand variability and reduce the edge effect, three circular sample plots of 0.01 ha in size were established in the middle of each stand. DBH was measured on all trees higher than 2 m (h > 2 m). Tree basal area was calculated from DBH.

Stand basal area per hectare was calculated as a sum of basal areas of all trees. Within each stand, the heights of 15 trees at least were measured with a Haglöf Electronic Clinometer (Haglöf Sweden AB, Sweden) to get a representative dominant tree height and to model the height-diameter relationship according to the model defined by MICHAIL-OFF (1943), as Eq. 1:

$$\hat{h}_i = 1.3 + a \times \exp^{\left(\frac{b}{\text{DBH}_i}\right)} \tag{1}$$

where:

 $\hat{h}_i$  – fitted height of a tree *i*,

*a*, *b* – model parameters,

 $DBH_i$  – diameter at breast height of a tree *i*.

For each stand the tree species composition was calculated according to the stem number, stand basal area and volume of large wood. The canopy was estimated for each stand. Tree density was calculated for all trees and for living trees respectively. Tree density was also calculated separately for trees with DBH larger than 7 cm (Table 1).

**Soil chemical characteristics.** For each of the three 0.01 ha stand plots, soil samples of organic (O) and organomineral horizon (A) were collected. Samples were analysed for chemical and physico-chemical characteristics. The humus form and layer thicknesses were also recorded.

All samples were analysed for active and potential soil reaction ( $pH/H_2O$  and pH/KCl respectively), exchangeable nutrients: K, Mg, Na, Fe and Al according to Gillman (ISO 11260, solution in BaCl<sub>2</sub>); K and Na were determined by atomic emission spectrometry; Ca, Mg, Al, Fe and Mn by atomic absorption spectrometry. H<sup>+</sup> was assessed by dual pH measurement according to ADAMS and EVANS (1990). Values of cation exchange capacity (CEC) were estimated by the summation method of particular elements (Eq. 2):

$$CEC = ExchAc + BC$$
(2)

where:

ExchAc – exchangeable acidity (Al + Fe + Mn + H<sup>+</sup>), BC – sum of base cations (Ca, Mg, Na, K).

Base saturation (BS) was calculated according to Eq. 3:

$$BS = \frac{BC}{CEC} \times 100$$
(3)

Total nitrogen ( $N_{tot}$ ) was determined by titration after distillation (wet mineralization using  $H_2SO_4$ · $H_2O_2$ ) (ZBÍRAL et al. 2011). Oxidizable carbon (Cox) was determined by the photometrical

approach after oxidation, using a chromosulphuric mixture (ZBÍRAL et al. 2011).

**Data analysis**. The tree overbark volume (volume of whole tree) and the volume of large wood (> 7 cm diameter overbark) were assessed according to the volume equations defined by PETRÁŠ and PAJTÍK (1991). The minimal DBH which was used for the volume equation was 5 cm. The mean diameter was calculated from the mean tree volume. The mean height of the tree was calculated using the heightdiameter model of each stand. The prediction of the development of stand volume ( $m^3 \cdot ha^{-1}$ ) and mean volume increment ( $m^3 \cdot ha^{-1} \cdot yr^{-1}$ ) of different stands (species) was assessed according to ČERNÝ et al. (1996) and ČERNÝ and PAŘEZ (1998).

Compared were the mean values of the volume of large wood and the tree overbark volume between stands using the Kruskal-Wallis test.

The same type of test was used for the comparison of the mean values of the soil parameters [i.e. Ca, Mg, K, Na, Fe, Al, pH (KCl), pH (H<sub>2</sub>O), CEC, Cox, N<sub>tot</sub>, C/N ratio and BS]. The significance level of analyses of all data was  $\alpha = 0.05$ . Statistically homogeneous groups of stands are designated by the same letter (as superscript) in the result tables.

#### RESULTS

#### Growth, structure and production

The tree composition of spruce monocultures was strongly influenced by succession, as new trees regenerated in gaps after spruce dieback (Table 2). Most of the naturally regenerated species outgrew spruce in height, DBH and tree volume. The height structure of spruce is highly variable; the maximum height of spruce was 14 m, however the mean height was only 10 m (Fig. 1). The site index (mean height at the age of 100 years) (ČERNÝ et al. 1996) of this species is 30 m. Spruce monocultures showed the highest stand basal area per hectare (Table 3). The tree overbark volume and volume of large wood were similar to those of beech and birch monocultures (Table 3). Spruce production was influenced by the admixture of other species (Table 2).

Only beech monoculture was pure without the natural regeneration of other species (Table 2), as a result of intensive past forest management (which was also the only one protected against browsing by fencing), and good growth of beech. The mean height of beech was approximately 12 m and the highest trees reached 14 m (Fig. 1). The site index of beech on comparable sites reaches 34 m,

Stand	Total No. of trees per hectare	No. of living trees per hectare	Total No. of trees with DBH > 7 cm per hectare	No. of living trees with DBH > 7 cm per hectare
Spruce	8,133 ± 803	5,567 ± 331	$3,433 \pm 136$	$3,133 \pm 144$
Beech	$5,500 \pm 47$	$5,233 \pm 72$	$3,667 \pm 136$	3,667 ± 136
Birch	$4,500 \pm 499$	$4,200 \pm 125$	$2,200 \pm 125$	$2,167 \pm 98$
Aspen	$10,533 \pm 1,114$	7,767 ± 1,344	2,533 ± 775	$1,933 \pm 334$
Mixture	$6,400 \pm 772$	$5,300 \pm 634$	$2,200 \pm 189$	$1,900 \pm 249$

Table 1. Tree density (trees with h > 2 m) at a stand age of 20 years (mean ± standard error)

DBH – diameter at breast height

although the high initial tree density exhibits the lowest stand basal area per hectare compared to other stands (Table 3). The beech stand shows the lowest volume of large wood (125.50 m<sup>3</sup>).

The birch monoculture exhibited the lowest total (h > 2 m) tree density, although the number of trees (DBH > 7 cm) was similar to stands established by natural regeneration (Table 1). A lower tree density and open canopy were probably the result of weak natural regeneration, consequent bigger mean diameter, and a reduction in the stand basal area per hectare (Table 3). The maximum height of 16.5 m and the mean height of 14 m indicated a site index of 28 m. The volume of the birch stand exceeds that in the yield tables according to ČERNÝ and PAŘEZ (1998).

The highest total tree density of individuals was found in the aspen dominated stand (Table 1) with a high share of dead trees and trees with smaller diameter than 7 cm (Table 1). Although the number of alder, rowan, hornbeam, oak, birch and other trees was high, their share of the stand basal area per hectare and volume was only 12 and 1%, respectively (Table 2). The height of dominant aspens reached 22 m and the mean height 20 m (Fig. 1). The site index was 30 m (ČERNÝ, PAŘEZ 1998). The stand basal area per hectare was comparable to that of spruce (Table 3). The tree overbark volume and volume of large wood were about 100 m<sup>3</sup> higher than in spruce (Table 3).

The total tree density of mixture was different between that of birch and aspen (Table 3) but the density of the trees (DBH > 7 cm) was (like in aspen) very low (Table 1). The dominant heights of aspen and birch were comparable, and were 20 m (Fig. 1). The mean height of aspen was 1.5 m lower than in birch and the mean height of birch was 0.5 m higher than in the birch monoculture. The share of birch and aspen in terms of volume was 53.5 and

Table 2. Tree species composition of analysed stands according to stem number (a), stand basal area (b), and volume of large wood (c)

		Tree species composition (% ± SE)								
Stand	Criterion	spruce	beech	birch	aspen	other conifers (larch, pine)	other broadleaves (rowan, alder, shrubs, hornbeam, willow, oak)			
	a	$68.8 \pm 1.8$	_	$12.7 \pm 0.6$	$3.1 \pm 1.6$	9.5 ± 1.6	$5.9 \pm 2.4$			
Spruce	b	$56.2 \pm 5.8$	_	$18.6\pm6.2$	$8.9 \pm 3.7$	$14.0\pm3.0$	$2.2 \pm 0.3$			
	С	$42.1\pm7.2$	_	$23.6 \pm 10.4$	$17.7 \pm 6.8$	$15.1 \pm 3.7$	$4.5 \pm 0.7$			
	a	_	100	_	_	_	_			
Beech	b	_	100	_	_	-	_			
	С	_	100	_	_	_	_			
	a	$3.7 \pm 2.3$	_	$79.8 \pm 3.1$	_	_	$16.8 \pm 0.9$			
Birch	b	$0.7 \pm 0.6$	_	$93.1\pm0.5$	-	_	$6.1 \pm 0.8$			
	С	$0.3 \pm 0.3$	_	$98.8\pm0.5$	_	_	$0.8 \pm 0.3$			
	a	$1.5 \pm 1.3$	_	$6.1 \pm 0.9$	31.3 ± 7.7	$0.3 \pm 0.2$	60.8 ± 8.4			
Aspen	b	$0.2 \pm 0.1$	_	$2.9\pm1.0$	$88.2\pm2.5$	_	$8.8 \pm 2.0$			
	С	-	_	$1.0 \pm 0.5$	98.9 ± 0.6	_	$0.1 \pm 0.1$			
Mixture	а	$3.0 \pm 2.4$	_	53.1 ± 8.9	9.7 ± 1.3	_	34.2 ± 8.5			
	b	$0.7 \pm 0.6$	_	$55.1 \pm 8.5$	$35.8 \pm 7.0$	_	$8.4 \pm 2.1$			
	С	-	_	$53.5 \pm 8.9$	$46.5 \pm 8.8$	_	_			

SE – standard error, rowan – *Sorbus aucuparia* Linnaeus, alder – *Alnus glutinosa* (Linnaeus) Gaertner, hornbeam – *Carpinus betulus* Linnaeus, willow – *Salix* spp., oak – *Quercus petraea* (von Mattuschka) Lieblein

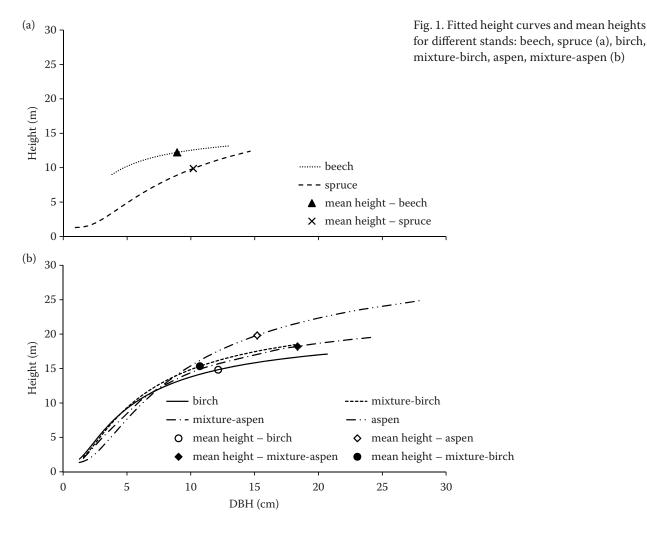


Table 3. Mean tree species characteristics (with standard errors) for different stands for all species (a) and dominant species (b)

Stand	Criterion	DBH (cm)	10 trees with the highest DBH (cm)	Stand basal area (m²·ha <sup>-1</sup> )	Canopy	Volume of large wood (m <sup>3</sup> ·ha <sup>-1</sup> )	Tree overbark volume (m³·ha <sup>-1</sup> )
	а	$7.29 \pm 2.33$	$16.39 \pm 0.68$	36.62 ± 1.39	0.9	$140.17^{a} \pm 8.28$	$201.67^{a} \pm 0.08$
Spruce	b	7.29 ± 1.77 (spruce)	12.38 ± 0.54 (spruce)				
	а	$7.92 \pm 1.11$	$12.43 \pm 0.27$	$27.82 \pm 0.91$	0.9	$125.50^{a} \pm 8.63$	$222.00^{a} \pm 0.07$
Beech	b	7.92 ± 1.11 (beech)	12.43 ± 0.27 (beech)				
	а	$7.90 \pm 2.68$	$16.78 \pm 1.14$	28.09 ± 1.06	0.7	$137.47^{a} \pm 12.38$	$215.33^{a} \pm 0.11$
Birch	b	8.79 ± 2.70 (birch)	16.93 ± 1.00 (birch)				
	а	$4.83 \pm 3.13$	$22.09 \pm 1.36$	$34.68 \pm 2.07$	1.0	$246.03^{b} \pm 14.34$	$294.67^{\rm b} \pm 0.18$
Aspen	b	12.68 ± 3.45 (aspen)	22.09 ± 1.36 (aspen)				
	а	$6.71 \pm 2.78$	$19.89 \pm 1.44$	$32.32 \pm 0.71$	1.0	$176.87^{a} \pm 8.54$	$253.33^{a} \pm 0.03$
Mixture	b	7.78 ± 2.14 (birch)	14.58 ± 0.44 (birch)				
	a	15.33 ± 4.29 (aspen)	18.40 ± 2.83 (aspen)				
	b	8.79 ± 2.90 (birch + aspen)	19.89 ± 1.44 (birch + aspen)				

DBH - diameter at breast height, the same letters (a, b as superscripts) indicate statistically homogeneous groups

Table 4. Parameters of height-diameter models

Stand	Model parameter	Estimate	Standard error	<i>T</i> -value	<i>P</i> -value
C	а	19.9304	3.2677	6.0992	< 0.0000
Spruce	b	-8.5866	1.6897	-5.0815	0.0003
	а	14.1739	0.6979	20.3069	< 0.0000
Beech	b	-2.2364	0.3889	-2.9811	< 0.0000
Dinal	а	19.9086	1.3820	14.4048	< 0.0000
Birch	b	-4.6299	0.5851	-7.9119	< 0.0000
A	a	32.0004	1.1402	28.0641	< 0.0000
Aspen	b	-8.1759	0.4375	-18.6866	< 0.0000
Mintune comon	а	23.0414	1.0119	22.7699	< 0.0000
Mixture-aspen	b	-5.6594	0.6291	-8.9958	< 0.0000
Mixture-birch	а	22.9296	1.9411	11.8126	< 0.0000
witxture-Dirch	b	-5.2547	0.8392	-6.2611	< 0.0000

46.5%, respectively (Table 2). The DBH of both species was lower than in the non-mixed stands (Table 3). The tree overbark volume and volume of large wood of this stand were between those of aspen and other stands.

All parameters of height-diameter models were statistically significant. The fitted parameters of these models are shown in Table 4.

# Soil chemical characteristics

The analyses show significantly higher values of both active and potential soil reaction in aspen and mixed stands compared to all other stands in humus layers (O). In the case of organomineral A-horizons the statistically significant differences were confirmed only in aspen stands (Table 5, Fig. 2). The same pattern (like the soil reaction in

5.6 H horizon A | horizon O 5.4 5.2 5.0 4.8 4.6 pH (H<sub>2</sub>O) 4.4 P ╽ 4.2 4.0 T. 3.8 P 3.6 3.4 spruce beech birch aspen mixture A-horizon) was indicated by base elements (Ca, Mg, K – Table 5) and by the sum of base cations, which is in accordance with the CEC dynamics (Table 5) and base saturation (significantly higher for aspen forest stands) (Table 5, Fig. 3). In O-horizon were significantly higher values of base saturation in aspen, birch and mixed forest stands (Table 5, Fig. 3).

One could find the highest values of Al and Fe in litter under spruce. The second highest content of aluminium was found in humus under beech, with all other contents significantly lower. Cox had similar values in humus layers in all tree species stands, while in spruce the content was insignificantly higher. In A-horizons, Cox predominated in aspen. C/N ratios were the same in aspen, beech, birch and mixed forest stands, but higher in spruce. Such differentiation was even more apparent in the epipedon (A-horizons).

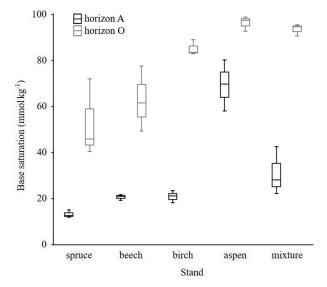


Fig. 2. Box plots of actual soil reaction for different stands horizon, A – organomineral, horizon O – organic (humus layers)

Stand

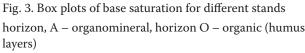


Table 5. Mean values of soil chemical parameters in forest stands

Soil chemical	Horizon	<i>P</i> -value	Stand				
parameter			spruce	beech	birch	aspen	mixture
Ca (mg⋅kg <sup>-1</sup> )	O A	0.0252 < 0.0000	1,544 <sup>a</sup> 210 <sup>a</sup>	1,840 <sup>a</sup> 310 <sup>a</sup>	2,686 <sup>a</sup> 330 <sup>a</sup>	4,767 <sup>b</sup> 1,569 <sup>b</sup>	3,956 <sup>b</sup> 497ª
Mg (mg·kg <sup>-1</sup> )	O A	0.0044 < 0.0000	$\begin{array}{c} 262^{a} \\ 43^{a} \end{array}$	259ª 55ª	399ª 55ª	782 <sup>b</sup> 299 <sup>b</sup>	$\begin{array}{c} 601^{\mathrm{b}} \\ 80^{\mathrm{a}} \end{array}$
K (mg·kg <sup>-1</sup> )	O A	$0.3300 \\ 0.0004$	254ª 43ª	221ª 56ª	340ª 55ª	$\frac{288^{a}}{139^{b}}$	348ª 67ª
Na (mg⋅kg <sup>-1</sup> )	O A	0.0557 0.0502	17ª 8ª	$rac{11^{\mathrm{a}}}{4^{\mathrm{a}}}$	$\frac{14^{\mathrm{a}}}{5^{\mathrm{a}}}$	19 <sup>a</sup> 11 <sup>a</sup>	$rac{14^{\mathrm{a}}}{7^{\mathrm{a}}}$
Fe (mg·kg <sup>-1</sup> )	O A	$0.0118 \\ 0.0758$	77ª 110ª	42ª 64ª	5 <sup>b</sup> 92ª	$\begin{array}{c} 7^{\rm b} \\ 47^{\rm a} \end{array}$	3 <sup>b</sup> 59ª
Al (mg·kg <sup>-1</sup> )	O A	$0.0003 \\ 0.0002$	445 <sup>a</sup> 581 <sup>a</sup>	390ª 547ª	103 <sup>b</sup> 491 <sup>a</sup>	$\frac{40^{\rm b}}{274^{\rm b}}$	$\begin{array}{c} 47^{\rm b} \\ 477^{\rm a} \end{array}$
рН (Н <sub>2</sub> О)	O A	$0.0016 \\ 0.0001$	$3.84^{a}$ $3.57^{a}$	3.95ª 3.74ª	$4.38^{a}$ $3.77^{a}$	$4.93^{\rm b}$ $4.29^{\rm b}$	$4.84^{\rm b}$ $3.85^{\rm a}$
pH (KCl)	O A	$0.0015 \\ 0.0003$	3.15ª 3.00ª	$3.42^{a}$ $3.14^{a}$	$3.75^{a}$ $3.10^{a}$	$4.36^{\rm b}$ $3.58^{\rm b}$	$4.27^{ m b}$ $3.17^{ m a}$
CEC (mmol·kg <sup>-1</sup> )	O A	$0.1160 \\ 0.0025$	$197^{a}$ $117^{a}$	186 <sup>a</sup> 104 <sup>a</sup>	206ª 108ª	320ª 152 <sup>b</sup>	273ª 109ª
Cox (%)	O A	$0.7386 \\ 0.0014$	$\begin{array}{c} 28.8^{a} \\ 6.4^{a} \end{array}$	23.2ª 6.2ª	$\begin{array}{c} 26.4^{a} \\ 6.8^{a} \end{array}$	$24.9^{a}$ $12.2^{b}$	26.8ª 7.3ª
N (%)	O A	0.8747 < 0.0000	1.25ª 0.23ª	1.25ª 0.27ª	$1.41^{a}$ $0.30^{a}$	1.36ª 0.79 <sup>b</sup>	1.32ª 0.36ª
C/N	O A	$0.0012 \\ 0.0303$	23.0ª 28.3ª	$18.7^{\rm b}$ 22.7 <sup>b</sup>	$18.7^{\rm b}$ 22.3 <sup>b</sup>	18.3 <sup>b</sup> 15.3 <sup>b</sup>	20.3 <sup>b</sup> 20.3 <sup>b</sup>
BS (%)	O A	0.0011 < 0.0000	52.9ª 13.3ª	62.9ª 20.7ª	85.2 <sup>b</sup> 20.9 <sup>a</sup>	$96.3^{\rm b}$ $69.4^{\rm b}$	93.6 <sup>b</sup> 30.9ª

CEC – cation exchange capacity, Cox – oxidizable carbon, BS – base saturation, O – organic horizon (humus layers), A – organomineral horizon, the same letters (a, b as superscripts) indicate statistically homogeneous groups

# DISCUSSION

Allochthonous spruce has been cultivated all over Europe for more than the last 150 years as a main commercial species (FANTA 1997; SPIECKER et al. 2004). The new young generation shows a worse site index (site index 3), compared to that of beech, birch and aspen (site index 1) (ČERNÝ, PAŘEZ 1998). For the present generation, we could also predict a lower stand volume of spruce compared to that of beech (Fig. 4).

Spruce stands of the previous generation showed a better site index (site index 2) in the same region (according to forest management plan), which is in contradiction with results of PRETZSCH et al. (2014). The authors present the faster growth of new spruce and beech generations in Central Europe due to an increase in temperature and longer growing seasons. The available climatic data show an increase in the average temperature (1990–2014) by up to 1°C compared to 1960–1975 and 0.9°C compared to 1975–1990, the average value in the region of our experiment. This trend is similar to the one presented by PRETZSCH et al. (2014) for Germany. Unlike there, the annual precipitation did not increase in our region (approximately 700 mm).

A decrease in spruce vitality in our experiment is most probably the result of the synergies of negative factors affecting the decline of spruce (CAPE et al. 1990; Holuša 2004; MAIN-KNORN et al. 2009; ČERMÁK, HOLUŠA 2011). The occurrence of Armillaria spp. was observed which reduce spruce vitality and lead to increasing mortality of young trees (KALISZEWSKI et al. 2007; ŠRÁMEK et al. 2015). Fast-growing spruce of the previous generation had also negatively influenced the soil fertility (AUGUSTO et al. 1998), which is considered the main factor for the preservation of long-term stand productivity (Sands 2005; Poleno, Vacek 2006). The analysis of the soil under spruce confirms soil acidification and a decrease in the availability of Ca and Mg, the most important chemical elements

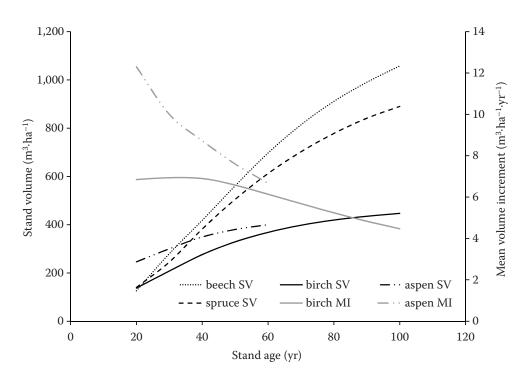


Fig. 4. Prediction of the development of stand volume (SV) and mean volume increment (MI) in different stands

necessary for soil to be fertile (KULHAVÝ, KLIMO 1997; Augusto et al. 2002; Tesař et al. 2004; Šrá-MEK et al. 2015). Also, the presence of birch and most broadleaf species in spruce (conifer) stands improves the soil and raises the ecological stability of these stands (LARSEN 1995; PODRÁZSKÝ 1995). It is possible that there will be a more dramatic increase in acidification and nutrient availability under pure spruce without the presence of birch and/ or aspen - both analysed pioneer species show better soil chemical properties compared to those of spruce. The birch and aspen also help to maintain a high production in spruce stands (Table 2). Although the presence of birch in spruce stands often negatively influences production (FRIVOLD, GRO-VEN 1996), in our case, due to the dieback of young spruce and regeneration of birch and other species, it is exactly the opposite. Similarly, the proportion of admixed species (birch, pine) in order to maintain productivity, it is recommended as an adaptive management measure to mitigate negative consequences of climatic extremes in pure spruce stands in Northern Europe (GE et al. 2011).

The production of birch was comparable to spruce and much higher than in aspen at the age of approximately 20 years (Table 3, Fig. 4). The expected (modelled) decrease in the production of these pioneer species, compared to that of spruce and beech (Fig. 4), may be connected with the life strategy of these early succession species and their position in forest ecosystem cycles after disturbances (KORPEE 1989; OLIVER, LARSON 1990). A decrease in the mean annual increment of birch and aspen (Fig. 4) and the production potential of these species (Table 3), together with a high number of additional seedlings of climax species under pioneer species indicate that approximately the 20–40 year period could represent an optimal rotation period for these species in these specific conditions. At this age, some gradual improvement in the soil chemistry properties induced by the pioneer broadleaf species could also be expected (Table 5, Figs 2 and 3).

RICHTER and SANIGA (2006) found that in the case of a virgin beech dominated forest and under similar conditions in Slovakia, the intermediate forest (i.e. understory reinitiation) stage begins after a period of twenty years. The analysis of younger and older pioneer stands could confirm this finding. Finally, the additional regeneration of climax species under pioneer trees also provides possibilities for conversion towards continuous cover forestry (POMMERENING, MURPHY 2004; O'HARA 2014).

Successful growth of planted beech on a clearcut is often limited by browsing, drought or weed attack (GEMMEL et al. 1996). Good growth of the beech was probably the result of intensive former forest management (fencing, weed control) and the position of this stand within the experimental area (close to the edges of old stands). Despite the better characteristics in the soil of beech stands, compared to spruce, such conditions suit pioneer species far better than the beech (Table 5, Figs 2 and 3). A higher production of aspen (or a comparable production of birch), lower regeneration costs of succession variants, expected lower quality of beech wood grown in a clear-cut (LEONHARDT, WAGNER 2006; WAGNER et al. 2010) and the risk of drought effect on beech vitality (MÁTYÁS et al. 2008; ČERMÁK, HOLUŠA 2011) are all advantages of the use of pioneer species as the first step of a regeneration process after disturbances.

### References

- Adams F., Evans C.E. (1990): A rapid method for measuring lime requirement of red-yellow podzolic soils. Soil Science Society of American Proceeding, 26: 355–357.
- Alban D.H. (1982): Effects of nutrient accumulation by aspen, spruce, and pine on soil properties. Soil Science Society of American Journal, 46: 853–861.
- Assmann E. (1970): The Principles of Forest Yield Study. Oxford, Pergamon Press: 505.
- Augusto L., Bonnaud P., Ranger J. (1998): Impact of tree species on forest soil acidification. Forest Ecology and Management, 105: 67–78.
- Augusto L., Bonnaud P., Ranger J., Rothe A. (2002): Impact of several common tree species of European temperate forests on soil fertility. Annals of Forest Science, 59: 233–253.
- Bose A.K., Schelhaas M.J., Mazerolle M.J., Bongers F. (2014): Temperate forest development during secondary succession: Effects of soil, dominant species and management. European Journal of Forest Research, 133: 511–523.
- Brzeziecki B., Kienast F. (1994): Classifying the life-history strategies of trees on the basis of the Grimian model. Forest Ecology and Management, 69: 167–187.
- Buriánek V. (1993): Výsledky proveninčního výzkumu s břízou bělokorou. Zprávy lesnického výzkumu, 1: 8–14.
- Cape N., Freer-Smith P.H., Paterson I.S., Parkinson J.A., Wolfenden J. (1990): The nutritional status of *Picea abies* (L.) Karst. across Europe, and implications for 'forest decline'. Trees, 4: 211–224.
- Čermák P., Holuša O. (2011): Adaptation measures at the decline of Norway spruce (*Picea abies* Karst.) stands as exemplified by the Silesian Beskids, Czech Republic. Acta Universitatis Agriculture et Silviculturae Mendelianae Brunensis, 59: 293–302.
- Černý M., Pařez J. (1998): Růstové tabulky dřevin České republiky. Modřín, jedle, jasan, bříza, olše černá, topol, habr, akát, douglaska. Jílové u Prahy, IFER – Ústav pro výzkum lesních ekosystémů, s.r.o.: 119.
- Černý M., Pařez J., Malík Z. (1996): Růstové a taxační tabulky hlavních dřevin České republiky. Jílové u Prahy, IFER – Ústav pro výzkum lesních ekosystémů, s.r.o.: 245.
- Fanta J. (1997): Rehabilitating degraded forests in Central Europe into self-sustaining forest ecosystems. Ecological Engineering, 8: 289–297.

- Fischer A., Lindner M., Abs C., Lasch P. (2002): Vegetation dynamics in Central European forest ecosystems (nearnatural as well as managed) after storm events. Folia Geobotanica, 37: 17–32.
- Frivold L.H., Groven R. (1996): Yield and management of mixed stands of spruce, birch and aspen. Norwegian Journal of Agricultural Sciences, 24: 21–28.
- Ge Z.M., Kellomaki S., Peltola H., Zhou X., Wang K.Y., Väisänen H. (2011): Impacts of changing climate on the productivity of Norway spruce dominant stands with a mixture of Scots pine and birch in relation to water availability in southern and northern Finland. Tree Physiology, 3: 323–338.
- Gemmel P., Nilsson U., Welander T. (1996): Development of oak and beech seedlings planted under varying shelterwood densities and with different site preparation methods in southern Sweden. New Forests, 12: 141–161.
- Grabařová S., Martinková M. (2001): Changes in mineral nutrition of Norway spruce (*Picea abies* [L.] Karst.) under the impact of drought. Ekológia (Bratislava), 1: 46–60.
- Hlásny I., Sitková Z. (2010): Spruce Forest Decline in the Beskids. Zvolen, National Forest Centre: 181.
- Holuša J. (2004): Health condition of Norway spruce *Picea abies* (L.) Karst. stands in the Beskid Mts. Dendrobiology, 51: 11–17.
- Holuša J., Liška J. (2002): Hypotéza hynutí smrkových porostů ve Slezsku (Česká republika). Zprávy lesnického výzkumu, 47: 9–15.
- Huth F., Wagner S. (2006): Gap structure and establishment of Silver birch regeneration (*Betula pendula* Roth.) in Norway spruce stands (*Picea abies* L. Karst.). Forest Ecology and Management, 229: 314–324.
- Hynynen J., Niemistö P., Viherä-Aarnio A., Brunner A., Hein S., Velling P. (2010): Silviculture of birch (*Betula pendula* Roth and *Betula pubescens* Ehrh.) in northern Europe. Forestry, 83: 103–119.
- Jankovský L. (2003): Evalution of the effect of root rots on the stability of secondery spruce stands on nutrients-rich sites of the Drahany highlands. Ekológia (Bratislava), 22: 76–85.
- Jirgle J., Tichý J. (1981): Zhodnocení produkce břízy a jeřábu jako náhradních dřevin v Krušných horách. Práce VÚLHM, 58: 123–137.
- Jonášová M., Prach K. (2004): Central-European mountain spruce (*Picea abies* (L.) Karst.) forests: Regeneration of tree species after a bark beetle outbreak. Ecological Engineering, 23: 15–27.
- Kaliszewski A., Lech P., Oszako P. (2007): The occurrence of, and economic losses caused by *Armillaria* in the Western Carpathian Mts. Acta Mycologica, 42: 219–233.
- Kenk G., Guehne S. (2001): Management of transformation in central Europe. Forest Ecology and Management, 151: 107–119.
- Korpeľ Š. (1989): Pralesy Slovenska. Bratislava, Veda: 329.

Kula E. (2011): Bříza a její význam pro setrvalý rozvoj lesa v imisních oblastech. Kostelec nad Černými lesy, Lesnická práce, s.r.o.: 276.

Kulhavý J., Klimo E. (1997): Soil and nutrition status of forest stands under various site conditions of the Moravian-Silesian Beskids. Chemosphere, 36: 1113–1118.

Kulla L., Šebeň V. (2012): Pokus s uplatnením neceloplošnej umelej obnovy kalamitnej holiny na demonštračnom objekte Husárik. Lesnícky časopis – Forestry Journal, 58: 171–180.

Larsen J.B. (1995): Ecological stability of forests and sustainable silviculture. Forest Ecology and Management, 73: 85–96.

Leonhardt B., Wagner S. (2006): Qualitative Entwicklung von Buchen-Voranbauten unter Fichtenschirm. Forst und Holz, 61: 454–461.

Lesná J., Kulhavý J. (2003): Evaluation of humus conditions under different forest stands: Beech vs. spruce dominated forest stands. Ekológia (Bratislava), 22: 47–60.

Main-Knorn M., Hostert P., Kozak J., Kuemmerle T. (2009): How pollution legacies and land use histories shape postcommunist forest cover trends in the Western Carpathians. Forest Ecology and Management, 258: 60–70.

Mátyás C., Bozic G., Gömöry D., Ivankovic M., Rasztovits
E. (2008): Juvenile growth response of European beech (*Fagus sylvatica* L.) to sudden change of climatic environment in SE European trials. iForest – Biogeosciences and Forestry, 2: 213–220.

Michailoff I. (1943): Zahlenmäßiges Verfahren für die Ausführung der Bestandeshöhenkurven. Forstwissenschaftliches Zentralblatt und Tharandter Forstliches Jahrbuch, 6: 273–279.

Neuhäuslová Z., Blažková D., Grulich V., Husová M., Chytrý M., Jeník J., Jirásek J., Kolbek J., Kropáč Z., Ložek V., Moravec J., Prach K., Rybníček K., Rybníčková E., Sádlo J. (1998):
Mapa potenciální přirozené vegetace České Republiky. Prague, Academia: 341.

O'Hara K.L. (2014): Multiaged Silviculture: Managing for Complex Forest Stand Structures. New York, Oxford University Press: 213.

Oliver C.D., Larson B.C. (1990): Forest Stand Dynamics. New York, McGraw-Hill: 467.

Oszlanyi J. (1997): Forest health and environmental pollution in Slovakia. Environmental Pollution, 98: 389–392.

Petráš R., Pajtík J. (1991): Sústava česko-slovenských objemových tabuliek drevín. Forestry Journal, 37: 49–56.

Podrázský V. (1995): Meliorační účinky porostů náhradních dřevin. Práce VÚLHM, 77: 75–100.

Podrázský V., Remeš J. (2010): Vliv druhové skladby lesních porostů na stav humusových forem na území Kostelec nad Černými lesy. Zprávy lesnického výzkumu, 55: 71–77.

Poleno Z., Vacek S. (2006): Pěstování lesů I. Ekologické základy pěstování lesů. Kostelec nad Černými lesy, Lesnická práce, s.r.o.: 315. Pommering A., Murphy S.T. (2004): A review of the history, definitions and methods of continuous cover forestry with special attention to afforestation and restocking. Forestry, 77: 27–44.

Pretzsch H., Bider P., Schütze G., Uhl E., Rötzer T. (2014): Forest stand growth dynamics in Central Europe have accelerated since 1870. Nature Communications, 5: 4967.

Repola J. (2008): Biomass equations for birch in Finland. Silva Fennica, 42: 605–624.

Richter F., Saniga M. (2006): Štruktúra prechodového lesa v jeho záverečnej fáze v Badínskom pralese. In: Jurásek A., Slodičák M., Novák J. (eds): Stabilization of Forest Functions in Biotopes Disturbed by Anthropogenic Activity, Opočno, Sept 5–6, 2006: 239–247.

Šály R. (1978): Póda základ lesnej produkce. Bratislava, Príroda: 235.

Sands R. (2005): Forestry in a Global Context. Cambridge, CABI: 262.

Schelhaas M.J. (2008): Impacts of Natural Disturbances on the Development of European Forest Resources: Application of Model Approaches from Tree and Stand Levels to Large-scale Scenarios. Wageningen, Alterra: 168.

Schmidt-Vogt H. (1989): Die Fichte. Band II/2. Krankheiten, Schäden, Fichtensterben. Hamburg, Berlin, Paul Parey Verlag: 563.

Schulze E.D. (1989): Air-pollution and forest decline in a spruce (*Picea abies*) forest. Science, 244: 776–783.

Slodičák M., Balcar V., Novák J., Šrámek V. (2008): Lesnické hospodaření v Krušných horách. Hradec Králové, Lesy České republiky, s.p.: 480.

Spiecker H., Hansen J., Klimo E., Skovsgaard J.P., Sterba H., von Teuffel K. (eds) (2004): Norway Spruce Conversion – Options and Consequences. Leiden, Boston, S. Brill: 269.

Šrámek V., Novotný R., Fadrhonská V. (2015): Chřadnutí smrkových porostů a stav lesních půd v oblasti Severní Moravy a Slezska (PLO 29 A 39). Zprávy lesnického výzkumu, 2: 147–153.

Stark H., Nothdurft A., Bauhus J. (2013): Allometries for widely spaced *Populus* ssp. and *Betula* ssp. in nurse crop systems. Forests, 4: 1003–1031.

Stark H., Nothdurft A., Block J., Bauhus J. (2015): Forest restoration with *Betula* ssp. and *Populus* ssp. nurse crops increases productivity and soil fertility. Forest Ecology and Management, 339: 57–70.

Tesař V., Balcar V., Lochman V., Nehyba J. (2011): Přestavba lesa zasaženého imisemi na Trutnovsku. Brno, Mendelova univerzita v Brně: 176.

Tesař V., Klimo E., Kraus M., Souček J. (2004): Dlouhodobá přestavba jehličnatého lesa na Hetlíně – Kutnohorské hospodářství. Brno, Mendelova zemědělská a lesnická univerzita v Brně: 60.

Valkonen S., Valsta L. (2001): Productivity and economics of mixed two-storied spruce and birch stands in Southern

Finland simulated with empirical models. Forest Ecology and Management, 140: 133–149.

- Vande Walle I., Van Camp N., Van de Casteele L., Verheyen K., Lemeur R. (2007): Short-rotation forestry of birch, maple, poplar and willow in Flanders (Belgium) I – biomass production after 4 years of tree growth. Biomass and Bioenergy, 31: 267–275.
- Wagner S., Collet C., Madsen P., Nakashizuka T., Nyland R.D., Sagheb-Talebi K. (2010): Beech regeneration research: From ecological to silviculture aspects. Forest Ecology and Management, 259: 2172–2182.
- Zbíral J., Malý S., Váňa M. et al. (2011): Jednotné pracovní postupy: Analýza půd III. Brno, Ústřední kontrolní a zkušební ústav zemědělský: 253.

Received for publication August 4, 2016 Accepted after corrections November 23, 2016